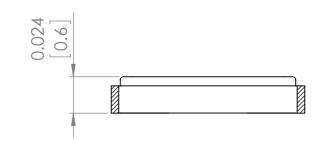
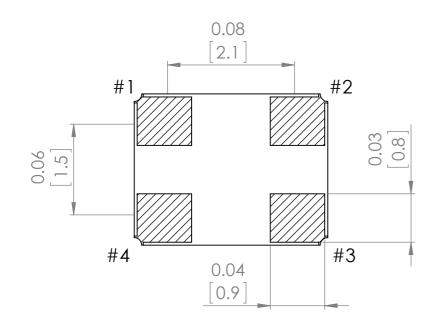
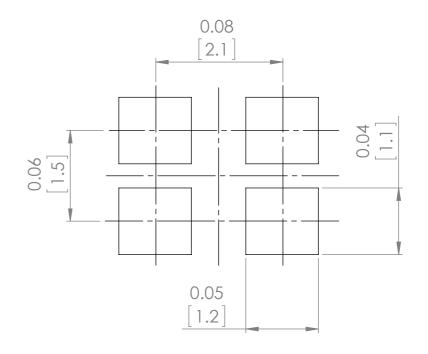
## #4 #3 #3 #3 #4 #1 #2

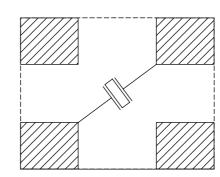




## **Example of Solder Pattern**

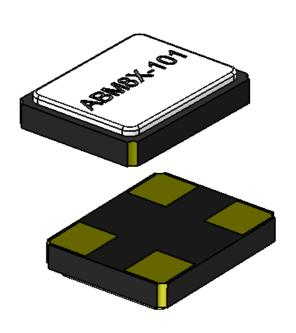


**Top View** 



Pad #2 & #4 connected with the metal cap

Do not design any conductive path between the pattern



Pin Function

- #1 Crystal connection
- #2 GND
- #3 Crystal connection
- #4 GND

TOP PACKAGE MARKING IS FOR ILLUSTRATION PURPOSES ONLY

UNLESS OTHERWISE SPECIFIED: FINISH: DIMENSIONS ARE IN MM							DEBUR AND BREAK SHARP	DO NOT SCALE DI	RAWING	REVISION -	-	
SURFACE FINISH: TOLERANCES: LINEAR: ANGULAR:							EDGES	ABRACON				
	NAME	SIGNA	ATURE	DATE				CORPORATION				
DRAWN	SAAZVAT							30332 Esperanza, Rancho Santa margarita, California 92688				
CHK'D	XXXXXX											
APPV'D								Crystal				
MFG												
Q.A					MATERIAL	:		DWG NO.		A3		
$\vdash$		-						ABM8X-101				
					WEIGHT:			SCALE:16:1	SHE	ET 1 OF 1		